

# PA SPECIAL CIRCUMSTANCE CODES 2023-24

PASA Assessment Coordinators (AC) are required to enter Special Circumstances Codes in Kite Educator Portal for students with special characteristics (e.g., home-schooled) or for those who do not complete the assessment during the testing cycle. Keep in mind the following facts about these codes:

- Students must be enrolled and rostered in the Kite Educator Portal with the First Contact Survey completed before they can be coded with any Special Circumstance Code.
- A Special Circumstance Code needs to be added to one testlet in each subject area, even if more testlets were administered in the subject.
- Students who no longer qualify to take the PASA (e.g., taking the PSSA or Keystone) should be exited from the Kite Educator Portal using the directions to exit a student rather than a Special Circumstance Code. Exit Codes and direction for 'exiting' a student can be accessed starting on page 102 in the <a href="Data Management Manual">Data Management Manual</a>.

The table below contains the list of the Special Circumstance Codes used in Pennsylvania for the spring assessment window. PASA ACs select from these codes in Educator Portal. Directions for entering the Special Circumstances Code appear after the table. *Two codes were modified on April 4, 2024. Code 10001 'State Use 1' appears in Educator Portal but is not in use for 2023-24. Code 13830 'Other reason for ineligibility' is no longer available. Please note: the changes will not affect any codes already entered into Kite Educator Portal.* 

CEDS Code	CEDS Special Circumstance	PA Definition/Crosswalk	Additional Considerations
03454	Medical waiver	Student has a medical emergency or condition that prohibits them from participating in the assessment for the duration of the assessment window. This can include recent, serious illness or injury, conditions that leave a student medically fragile, or other medical conditions that place the student at risk if assessed (e.g., risk of infection, mental health crisis).	<ul> <li>In order to mark the student as not assessed due to a "medical waiver," a note from a doctor excusing the student from participation or hospital documentation must be on file with the LEA.</li> <li>Explanation: Medical reasons associated with this special circumstance may vary but must align with the PA Definition/Crosswalk.</li> </ul>

			<ul> <li>Accountability: This code allows schools to omit such students when calculating student participation rates. This will ensure that schools whose accountability status might be affected by such situations will not be improperly designated.</li> <li>Refer to and use Exit Code if a student is deceased.</li> </ul>
13813	Chronic absences	Student had an extended absence through all of the assessment window.	• Accountability: Students who are non-assessed due to an absence without make-up will have a negative effect on the school's participation rate and can potentially have a negative impact on the school's accountability status.
13815	Home-schooled for assessed subjects	Student in Home Education Program (Home-Schooled) participates in statewide assessment at parent/guardian request.	• Accountability: Students who are home-schooled and request to participate in the state assessment will not be included in accountability for the school.
13820	Parent refusal	Parent/guardian refuses to allow student to participate in statewide assessment for non-religious reasons.  This is not a Chapter 4 Parent Religious Opt Out. There is no regulatory allowance for parents to excuse their child from testing outside of Chapter 4 guidance.	<ul> <li>Explanation: This code should be used for parent refusal reasons other than religious beliefs (e.g., a student is in a fully virtual environment and offered the opportunity to be assessed during the assessment window and parent refuses participation.)</li> <li>Accountability: Students who are non-assessed due to parent refusal will have a negative effect on the school's participation rate and can potentially have a negative impact on the school's accountability status.</li> </ul>

13823	Student not showing adequate effort	Student attempts the first, full testlet at the lowest level (initial precursor) in each subject area and provides no response to any items.	• Accountability: Students are considered to have participated in the assessment and will not have a negative effect on the school's participation rate. The student will receive the lowest performance level designation and may have a negative impact on the school's performance level indicator.
13826	Student refusal	Student refuses to engage with the assessment or engages in disruptive or injurious behavior at any point during the assessment.	• Accountability: Students who are non-assessed due to a student refusal may have a negative effect on the school's participation rate and can potentially have a negative impact on the school's accountability status.
13831	Other reason for nonparticipation	Parent/guardian refuses to allow student to participate in statewide assessment for religious reason.  This is a Chapter 4 Parent Religious Opt Out. See page 54 of DLM Assessment Coordinator Manual for the procedure.	Accountability: Students     who do not participate in the     assessment due to parental     refusal will negatively affect     the school's participation     rate and can potentially have     a negative impact on the     school's accountability     status.
09999	Other	Student does not test for reasons that do not fit the description of any of the other Special Circumstance Codes.	Accountability: Students     who do not participate in the     assessment will negatively     affect the school's     participation rate and can     potentially have a negative     impact on the school's     accountability status.
10001	State Use 1	PA is not utilizing this code in 2023- 24	• N/A

**Test administration irregularities**- the PASA AC must report any test irregularities (e.g., anomalies with secure and confidential test administration) to the Bureau of Special Education (BSE). Contact <a href="mailto:lihampe@pa.gov">lihampe@pa.gov</a> or <a href="mailto:lihampe@pa.gov">lhauswirth@pa.gov</a> to report incorrect test administration

procedures (e.g., administering a testlet to the incorrect student). Do not use the student name or any other personally identifiable information in the email contact to BSE.

## Directions for entering Special Circumstance Codes in the Kite Educator Portal are below.

#### **ACCESSING SPECIAL CIRCUMSTANCES CODES**

Special Circumstance Codes are specific to test sessions in the spring assessment window only. The codes are descriptive words (e.g., Medical Waiver or Parental Refusal). <u>A Special Circumstance Code can be applied to, edited, or removed from a test session in a subject at any time during the state's spring assessment window, but the action must be performed before the window closes.</u>

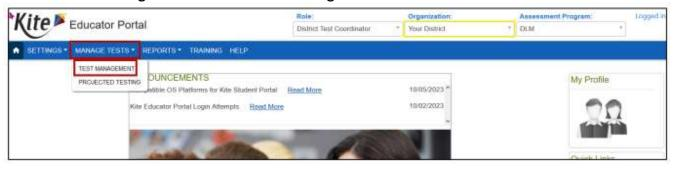
The code must be entered for the test session for each applicable subject. In other words, if a student is not testing in any subjects, a code must be applied to a testlet in each subject to which the student is rostered. If later the code must be edited or removed for all subjects, the action must be performed for the code that was entered. The actions must be taken before the close of the spring assessment window.

NOTE: Entering a special circumstance code does not prevent further testing.

#### **ENTERING A SPECIAL CIRCUMSTANCE CODE**

Follow these steps to enter the special circumstance code for a student in the spring assessment window.

1. Select Manage Tests and then Test Management.



**2.** Select the following options in these fields:

• **School:** the appropriate school

• **Testing Program:** Summative

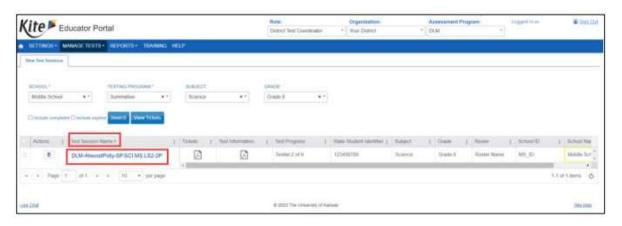
• Subject: English language arts, mathematics, or science

• **Grade:** the student's grade

3. Select Search.

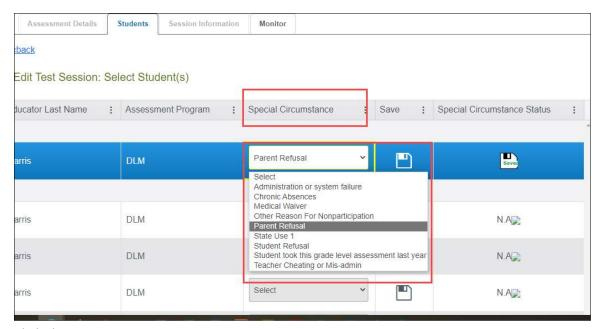


- 4. In the Test Session Name column, click the testlet code where a special circumstance code is needed. The testlet code includes the student's name and subject.
  Remember, a code must be entered for each subject.
- **5.** The user is automatically taken to the **Edit Test Session: Select Student(s)** screen. Scroll to the far right to the Special Circumstance column.



NOTE: Roles that do not have permission to apply special circumstance codes will not have the **Special Circumstance** column.

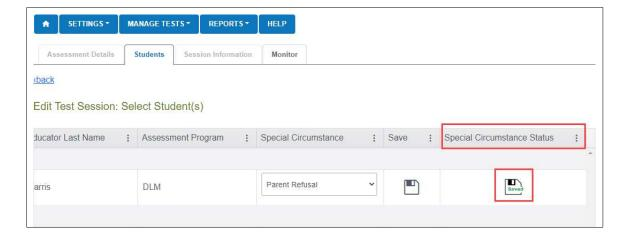
**6.** Select the arrow in the dropdown menu and select the applicable Special Circumstance Code. In the following example, the user chose Parent Refusal.



7. Click the Save icon.



**8.** The test session for that subject is now updated. The icon with the word 'Saved' will be displayed in the **Special Circumstances Status** column.



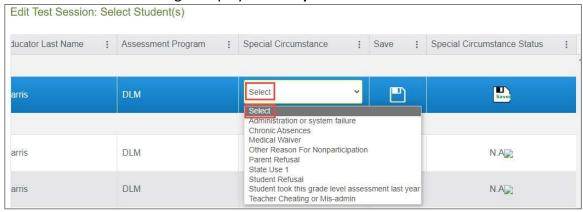
- **9.** To edit an applied code, follow the same steps used to enter a code:
  - Go to the Special Circumstance drop-down menu.
  - Choose a different code. (In the following screenshot, the user changed from Parent Refusal to Medical Waiver.)

- Select the Save icon.
- The word 'Saved' displays in the **Special Circumstance Status** column.



## **10.** To delete an applied code:

- Go to the **Special Circumstance** drop-down menu.
- At the top of the list, choose **Select**.
- Click the **Save** icon.
- The word 'Saved' no longer displays in the **Special Circumstance Status** column.

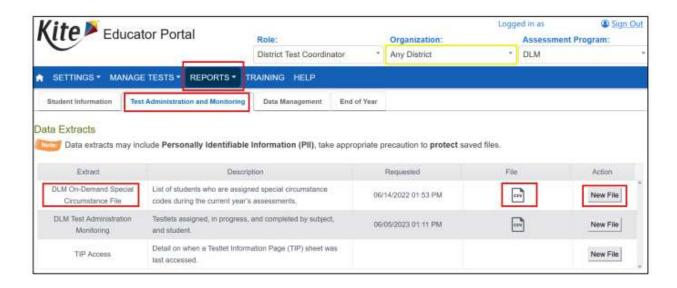


NOTE: A Special Circumstance Code must be entered, edited, or deleted before the close of the Spring Assessment Window.

## On-Demand Special Circumstance Code Extract

The DLM On-Demand Special Circumstance extract is available for monitoring the codes that are added during the window (Figure 1). The extract is available to the same roles that have permission to add the codes. To learn how to access this extract, go to the EDUCATOR PORTAL USER GUIDE > Access Reports and Extracts.

Figure 1. Screenshot of the DLM On-Demand Special Circumstance File in the list of extracts.



The DLM On-Demand Special Circumstance File is available to the SAA, DTC, and the Building Test Coordinator roles. The DLM Special Circumstance File is the end-of-year file for the SAA role only.